

Kuchai LamaBe Close To It All

new connections are forged and precious bonds are strengthened. 200M 400M 1KM to the nearest to the nearest to the nearest **BESRAYA** Highway hypermarket eateries education centre Seremban Highway **MEX Highway** NPE Jalan Kuchai Lama

An established suburb in Kuala Lumpur

Kuchai Lama is an established thriving suburb that sits along the well-known Old Klang Road. Easily accessible via several major highways and expressways, its strategic location also makes it a short distance from the city centre. Kuchai Lama is surrounded by spectacular choices for dining, shopping and entertainment, attracting people from different parts of the city. Be a part of this charming neighbourhood where generations have grown roots, where new connections are forged and precious bonds are strengthened.

Welcome To Kuchai Lama's New Landmark

All-In-One and Centrally-Located

Kuchai Sentral is one of the first integrated development in Kuchai Lama, combining a variety of stimulating modern elements to lift your living standards. As a new lifestyle hub for the neighbourhood, Kuchai Sentral is poised to become a happening hotspot, the central focus for social activities, family gatherings or business engagements.



An Exciting Transformation

Begins With Kuchai Sentral

At Kuchai Sentral, your well-being is our concern too, we provide modern comforts and total convenience right outside your doorstep.








Experience A New and Vibrant Lifestyle

Kuchai Sentral offers well-designed, practical living space for any lifestyle, complemented by a comprehensive range of facilities. It's a perfect place to settle down and raise a family.








A Fresh New Lifestyle Residences

- Contemporary design
- Practical and cozy layout
- Choice of unit types
 - •1+1 Bedroom
 - •2 Bedrooms
 - •3 Bedrooms
 - •3+1 Bedrooms
 - Duplex suites
- Designed for all ages
- Natural ventilation & lighting
- **Ample amenities** for more active lifestyle
- Security access card
- **Ample car parking**







Activate Your Life With A Diverse Range Of Amenities

Immerse yourself in various top-notch facilities and amenities on the premises, ideal for short quality time or spend the whole day indulging in your favourite activity, perhaps at the pool or the gym. Whether you seek action or relaxation, these excellent facilities can help you achieve your preferred state of well-being.























OUTDOOR FACILITIES

- 1. Swimming Pool
- 2. Children Pool
- 3. Whirlpool Bath
- 4. Pool Deck
- 5. Aqua Sun Lounger
- 6. Outdoor Shower Area
- 7. Children Play Area (Playground)
- 8. Yoga Deck
- 9. Tai Chi Deck
- 10. Barbeque Area
- 11. Half Basketball Court
- 12. Pavilion
- 13. Chillax Area
- 14. Jogging Path
- 15. Herb & Spice Garden
- 16. Outdoor Reading Area
- 17. Hammock Garden

- 18. Tea Garden
- 19. Open Lounge
- 20. Traverse Wall
- 21. Kids Play Area

INDOOR FACILITIES

- 22. Surau
- 23. Changing Rooms and Sauna
- 24. Gymnasium
- 25. Multipurpose Hall (Space only)
- 26. Children Reading Room
- 27. Management Office
- 28. Meeting Room
- 29. Games Room
- 30. Common Toilet
- 31. Nursery (Taska) (Space only)

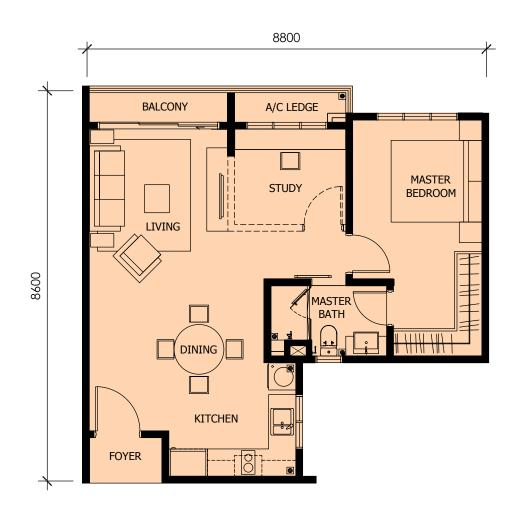
- 32. Reading Lounge
- 33. Meeting Lounge
- 34. Sky Lounges
- 35. Skydeck

COMMON SERVICES

- 36. Entrance Lobby
- 37. 24-Hour Security
- 38. CCTV
- 39. Card Access System
- 40. Boom Gate System

Type A1

61sqm / 656sqft















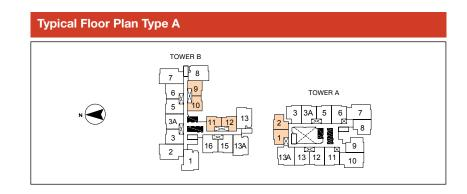


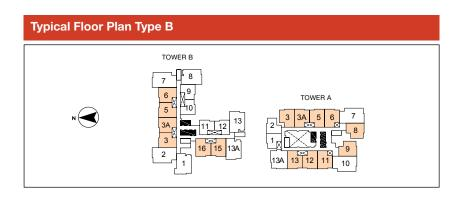


Type B1 79sqm / 848sqft

2 bedrooms 2 baths 1 carpark



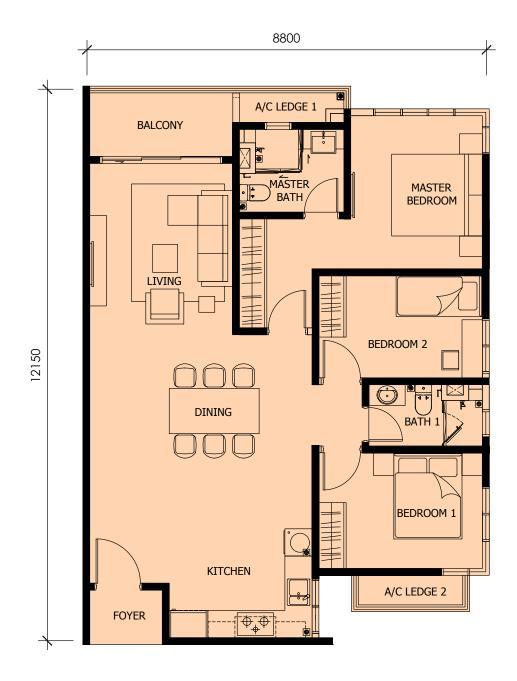




Type C1

98sqm / 1,051sqft

3 bedrooms
2 baths
Parking for 2 cars















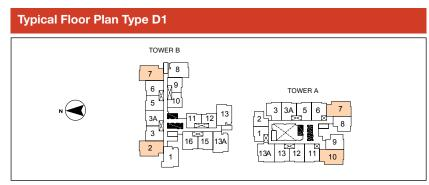


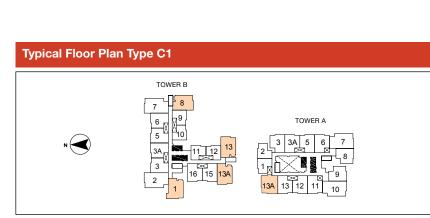


Type D1

115sqm / 1,232sqft



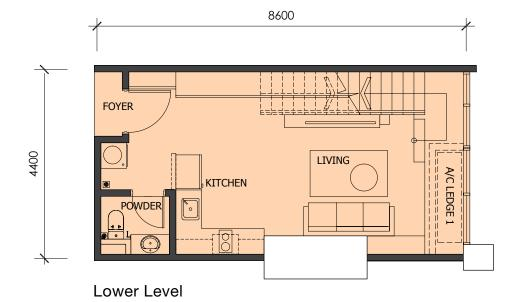


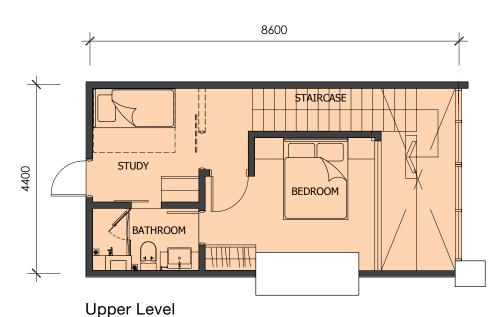


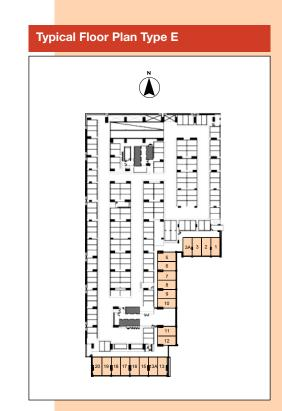
Type E1

65sqm / 705sqft

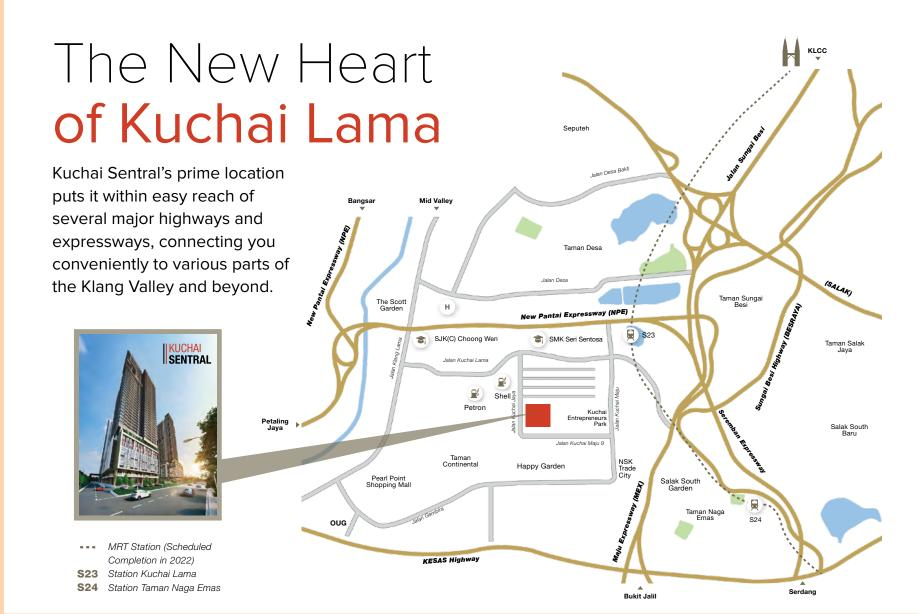
○ 1 bedroom ○ 1 study ○ 1 bath ○ 1 powder room ○ 1 carpark











Building Specifications

Foundation to Engineer's Specification Reinforced Concrete Framework / Shear Wall Reinforced Concrete Wall / Brick Wall Reinforced Concrete Flat Roof Skim Coat & Paint / Ceiling Board

Floor Finishes Master Bedroom / Bedroom 1 & 2 Laminated Timber Flooring Living / Kitchen / Dining / Foyer / Utility Porcelain Tiles Master Bathroom / Bathroom 1 Porcelain Tiles Balcony / Yard Porcelain Tiles Air-cond Ledge Cement Render (Type A1-G, B1-G, B1-G1, C2-G, D1-G, D1-G1, D2-G only) Terrace (Type A1-G, B1-G, B1-G1,C2-G, D2-G only) Porcelain Tiles

External Wall Plaster & Paint Skim Coat & Paint / Plaster Kitchen Ceramic Tiles up to 1500mm Height Bathroom Porcelain Tiles up to Ceiling Height Main Entrance Fire Rated Solid Door

Aluminium Frame Sliding Door

Timber Flush Door

Aluminium Frame Window Ironmongeries Quality Locksets

Balcony

Sanitary Wares & Fittings

No.	Description	Specification					
		A1	B1	C1	D1	E1	
1.	Wash Basin	1	2	2	3	2	
2.	Basin Tap	1	2	2	3	2	
3.	Water Closet	1	2	2	3	2	
4.	Shower Set	1	2	2	3	1	
5.	Hand Bidet	1	2	2	3	2	
6.	Kitchen Sink	1	1	1	1	1	
7.	Kitchen Sink Tap	1	1	1	1	1	
8.	Kitchen / Yard Tap	1	1	1	1	1	

Electrical Installation

No.	Description	Specification						
		A1	B1	C1	D1	E1		
1.	Lighting Point	13	16	18	21	12		
2.	Switch Socket Outlet	16	19	22	23	15		
3.	Air Conditioner Point	2	3	4	4	2		
4.	Water Heater Point	1	2	2	2	1		
5.	SMATV Point	1	2	2	2	2		
6.	Fibre Wall Socket	1	1	1	1	1		
7.	Ceiling Fan Point	2	3	4	4	2		
8.	Door Bell Point	1	1	1	1	1		
9.	Distribution Board	1	1	1	1	1		